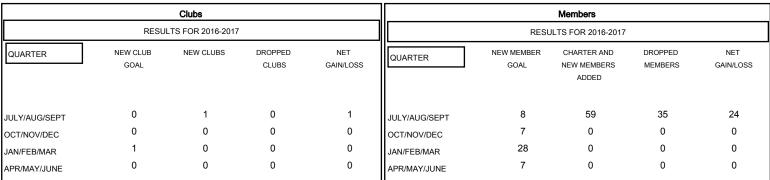


## MONTHLY MEMBERSHIP PROGRESS REPORT

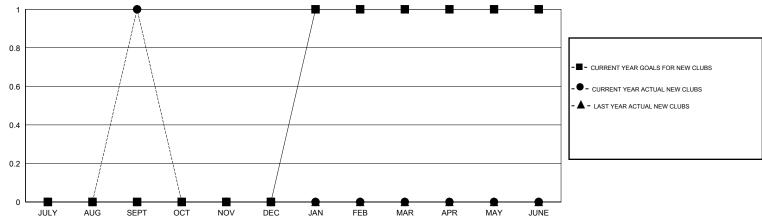
## District 22 A

Results as of: 9/30/2016

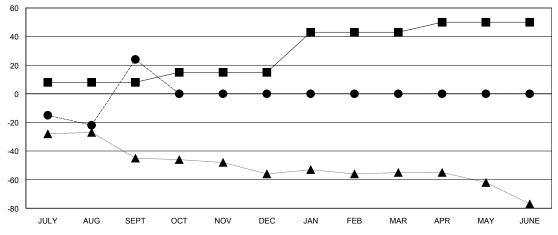




## GOALS AND ACTUAL NEW CLUBS CUMULATIVE



## GOALS AND ACTUAL MEMBERS CUMULATIVE



-■-	CURRENT YEAR GOALS FOR NEW
MEMA	EDG

- CURRENT YEAR ACTUAL MEMBERS

- ▲ - LAST YEAR ACTUAL MEMBERS

DROPPED CLUBS: 0	
DROPPED MEMBERS	
DECEASED	7
CLUB CANCELLED	0
OTHER	28
TOTAL	35

11 CLUBS OF 30 ADDED 1 OR MORE NEW MEMBERS	GENDER DISTRIBUTION           MALE         546 (65.47%)           FEMALE         288 (34.53%)	
CLICK HERE FOR HEALTH ASSESSMENT DATA	FAMILY UNIT MEMBERS HEAD OF HOUSEHOLD	139 67

NON-HEAD OF HOUSEHOLD

72